



# One Planet,

# One Platform



# How Logicalis connected their global carbon reporting dots with IBM Envizi.



# Problem statement

Logicalis, a global technology services organisation had set ambitious carbon goals to be carbon neutral on scope 1 & 2 by 2025 and net zero by 2050.

Despite leadership alignment, formalised commitments with SBTI and Ecovadis and a motivated council of ESG advocates across their 30 territories committed to regional data collection and reporting, data management was taking a real toll across the business.

An inefficient manual Excel spreadsheet system, stored in SharePoint, led to data access issues, infrequent updates, and a lack of data integrity controls.

The inadequate system led to challenges in data visualisation, version control, and quality assurance, compromising the company's capacity to meet stringent reporting standards and causing frustration among regional ESG advocates.


With a crucial reporting period approaching before their 2025 milestone, the Responsible Business team sought a market solution to address these challenges.

#### .

. . . .

. . . . . . . . .

. . . .





. .

.

#### LOGICALIS CASE STUDY

# The decision-making criteria

With a clear view on the challenges they were solving for, Logicalis evaluated several options to address their complex organisational needs. The decision-making process focused on balancing effectiveness with affordability, considering the company s evolving data collection needs.

After careful consideration, IBM Envizi was selected due to a number of factors:

- The platform offered intuitive UI and dashboard reporting aligned to Logicalis sustainability goals
- The ability for Logicalis to import historical data to establish a baseline
- The IBM team showcased the potential significant improvement in process efficiencies alongside a competitive pricing structure
- Strong global partnership with IBM globally

The solution and implementation path

Logicalis selected four key modules from the Envizi ESG Suite:

## Scope 1 & 2 GHG Accounting & Reporting

This module enables Logicalis to accurately measure and report on their direct emissions (Scope 1) and indirect emissions Scope 3 GHG Accounting & Reporting

This component allows Logicalis to track and report on indirect emissions occurring in their value chain. This might include emissions from employee commuting, business travel, or the use of sold products. Target Setting and Tracking

With this module,
Logicalis can set
science-based
targets for emissions
reduction and track
progress over time.
For instance, they
might set a goal to
reduce overall
emissions by 50% by
2030.

ESG Reporting Frameworks

This feature supports reporting aligned with various global standards, such as GRI, SASB, or TCFD, ensuring Logicalis can meet diverse stakeholder reporting requirements across its 30 territories.

from purchased energy (Scope 2). For example, this could include emissions from companyowned vehicles and electricity consumption in their offices.



#### LOGICALIS CASE STUDY

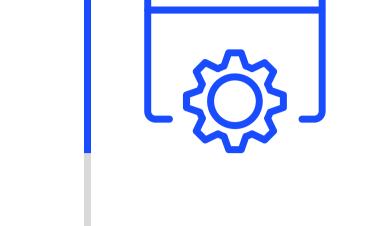


Logicalis started the implementation process in March 2024 which was carefully structured to meet Logicalis reporting needs through the following areas:











## Organisational structure definition

Logicalis' reporting hierarchy was mapped out, considering geographical locations and business units. This step is crucial for accurate and granular reporting across every region.

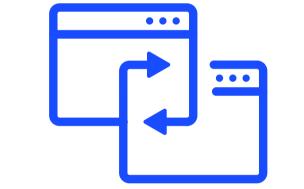
### **Reporting alignment**

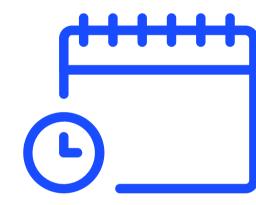
Key sustainability metrics were identified and matched with Envizi's reporting tools. This might include aligning carbon emission calculations with specific Envizi dashboards.

### System configuration

Logicalis' locations, utility accounts, and metering points were set up in the system. For example, each office location would be entered with its associated electricity and water meters.







## **Ongoing data plan (ODP)** development


A comprehensive plan was created to ensure continuous data flow into the system. This might involve setting up automated data feeds from utility providers or establishing a process for manual data entry where needed.

#### **Data connector integration**

Automated connections were established to pull in relevant data. For instance, integrating with Logicalis' travel management system to capture business travel emissions data.

#### **Historical data import**

Two years of historical data were imported, providing a baseline for future comparisons and trend analysis.







**Target setting** implementation

The system was configured to track progress against Logicalis' sustainability goals, e.g switch to renewable energy.

Single Sign-On (SSO) Setup

SSO was implemented to streamline user access and enhance security.

**User training** 

Comprehensive training sessions were conducted to ensure Logicalis staff could effectively use the system for reporting and analysis.



#### LOGICALIS CASE STUDY

## Outcomes and benefits

With the Envizi ESG Suite in place, Logicalis has significantly enhanced its sustainability management capabilities. They can now:



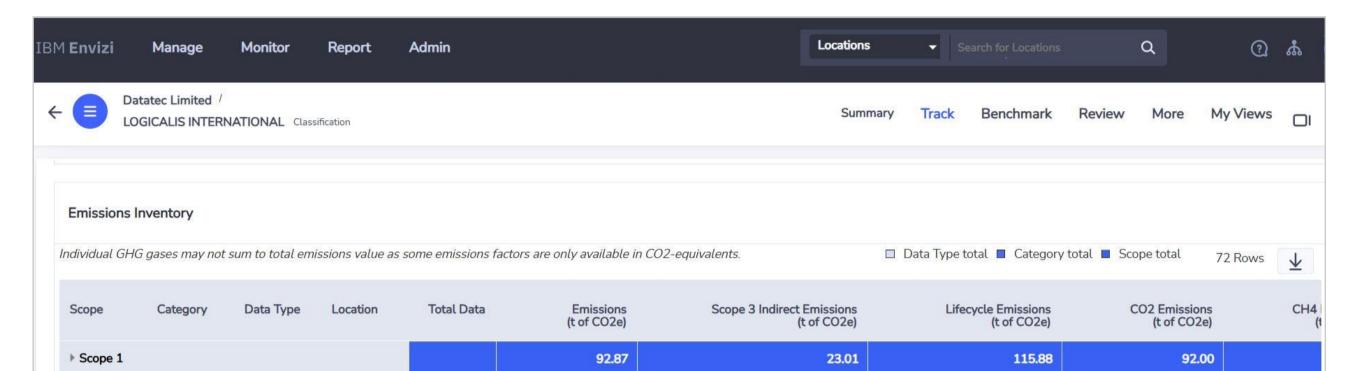
Make data-driven decisions to improve their environmental performance

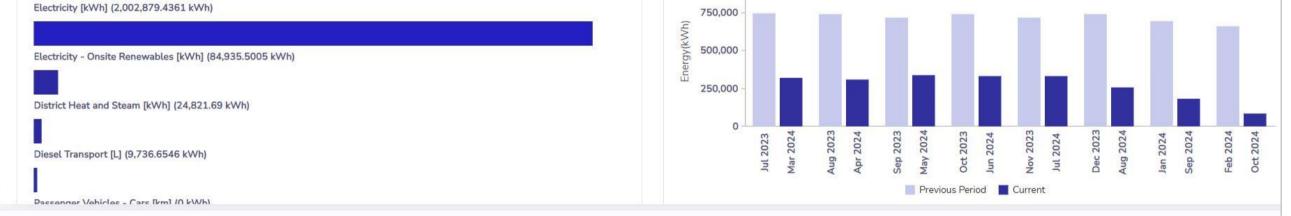
Accurately track						
and report on their						
carbon footprint						
across all scopes						

Set and monitor progress towards science-based targets Generate reports compliant with various global ESG reporting standards

This implementation sets Logicalis up for success in delivering on its 2050 goal of reaching net zero in line with Science Based Targets Initiative.

Envizi Manage Monitor Re	port Admin	Locations - Search	for Locations Q	2 2
Datatec Limited / Whole of Organization		Summary Tr	ack Benchmark Review	My Views
Energy (kWh)	TOTAL (MAR 2024 - OCT 2024) <b>2,122,373.28 kWh</b>	PREVIOUS PERIOD (JUL 2023 - FEB 2024) <b>5,736,020.57 kWh</b>	variance (-3,613,647.28 kWH) <b>-62.99% ▽</b>	
Activity by Data Type	$\checkmark$	Activity by Period		
Display Maximum : 10 Sort By : Highest to Lowest	ξġ	1,000,000		





► Scope 2	1,040.25	181.93	1,222.18	1,035.44	
► Scope 3	254.82	34.84	289.66	252.52	
GHG Emissions	1,387.94	239.78	1,627.72	1,379.96	

# 6677

Envizi has empowered our global team to collaborate more effectively to continue to drive meaningful environmental change. We're now able to focus on our ambitious

sustainability goals and track our progress in real-time, no matter where our operations are located. This will make sustainability reporting a strategic asset rather than a burden.

**Charissa Jaganath** Head of Responsible Business, Logicalis



